MEET CAROLINA'S NEWEST CLASS

This fall, Carolina welcomed 5,002 students as members of the entering class of 2019. They include 4,182 first-year and 820 transfer students ready to grow, learn, and make each other better. Students were selected from 47,940 applicants, a 14th consecutive year of record applications.





54 countries

these global students represent **5%** of all incoming students



45 states and Washington D.C.



97 NC counties



36% of all NC students are **from rural counties**

first-year students

206 graduated from schools
that are served by the

Carolina College Advising Corps



41% qualified for

qualified for need-based aid

of enrolling transfer students
most recently attended a
North Carolina Community College

THEY'RE FIRST

21%

of Carolina's new students will be the first in their families to graduate from college 17%

of enrolling first-generation college students ranked 1st or 2nd in their class



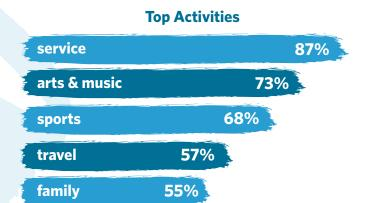
Inspired by growing up at the Outer Banks, Izzie plans to major in environmental science at Carolina, where she'll be the first in her family to go to college. During high school, Izzie played three types of saxophone, worked at Starbucks to help pay for her extracurricular activities, and learned to blaze her own trail.

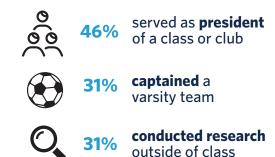
"Being surrounded by opportunity excites me the most about Carolina, and being surrounded by people who are just as eager to embrace the opportunities that are being provided to them."



THEY'RE ACCOMPLISHED

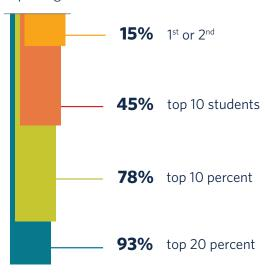
Extracurricular Activities





Rank in High School Class

Of the **69% of enrolling first-year students** reporting their class rank:



Success on Examinations

3,350 students submitted **24,988** Advanced Placement or International Baccalaureate scores.



of submitted scores demonstrated subject matter mastery.

SAT and ACT*



*Middle 50% of students' highest reported scores. ACT scores have been converted to the SAT critical reading and math scale.

THEY'RE COVENANT SCHOLARS

This year, 14% of incoming students are Carolina Covenant Scholars. Knowing that students from low-income families face extra challenges when it comes to paying for college, the Carolina Covenant was designed to help those students graduate from Carolina debt-free, meeting 100% of their demonstrated need with grants, scholarships, and work-study.



of enrolling Covenant Scholars ranked in the top 10 students in their high school class

THEY'RE COMPLEX & UNIQUE

63% contributed to a cause they believe in

28% participated in an academic or professional internship

16% founded an organization

baptist • christian • roman catholic • methodist presbyterian • episcopalian • agnostic • jewish • hindu

> participated in a 40% faith community

lutheran • muslim • church of christ • eastern orthodox LDS • buddhist • seventh day adventist

12%

Languages Other Than English

spoken by enrolling first-year students:

French 4% Hindi 2% 1% Korean Mandarin 7% 16%

How Students Identify*

American Indian or Alaska Native

18% **Asian or Asian American**

Black or African-American

Hispanic, Latino, or Latina 10%

White or Caucasian

67%

*Students are included under all the race or ethnicity categories with which they self identify.

THEY'RE SUPPORTED

of first-year students have **34%** at least one parent born outside the U.S.

Parents' **Education**

at least one parent earned: **97%** high school diploma

85% 2- or 4-year degree

46% graduate education

Top Parent Professions

in families of enrolling first-year students, at least one parent works as:

Active-duty military or first responder 2%

1% Actor, artist, musician

34% Business owner or executive

16% Educator

9% **Engineer or architect**

17% Health professional

11% Homemaker

6% Laborer or tradesperson

5% Lawyer

10% Salesperson



THEY HAVE HIGH EXPECTATIONS

University Characteristics

most important to

first-year students

Career preparation

#2 Academic quality of students and faculty

#3 Welcoming, inclusive environment

plan to continue their

education after earning an

undergraduate degree

Enrolling students are seeking

96%

to get better at leading, serving, and working with people from different backgrounds

95%

to exchange and engage with a broad range of ideas, perspectives, and visions

94%

to deepen their appreciation, respect, and empathy for other people

Top 5 Intended Majors

of enrolling students*

- **1** Biology
- **2** Business
- 3 Psychology & Neuroscience
- 4 Computer Science
- **5** Political Science

Future Careers

most mentioned by enrolling students

Physician











*Excludes 14% of undecided students

THEY'VE TRAVELED DIFFERENT PATHS

6%

of incoming transfer students are active duty military or veterans 28%

of all enrolling students hope to pursue a career in healthcare

MEET ABEL MIRANDA

Abel grew up without health insurance, which meant skipping doctor visits and avoiding injuries by not playing on the middle school football team. Illness or injury could have turned his family's world upside down. Abel hopes that transferring to UNC after serving five years as a Marine Corps medic will set him on his path toward medical school and help him lift that burden for other families.

"I feel like it's a responsibility to take these things that I've been lucky to learn in my life and put them to good use."

